Transverse and Longitudinal dynamics at RHIC

Paweł Staszel, Marian Smoluchowski Institute of Physics Jagiellonian University



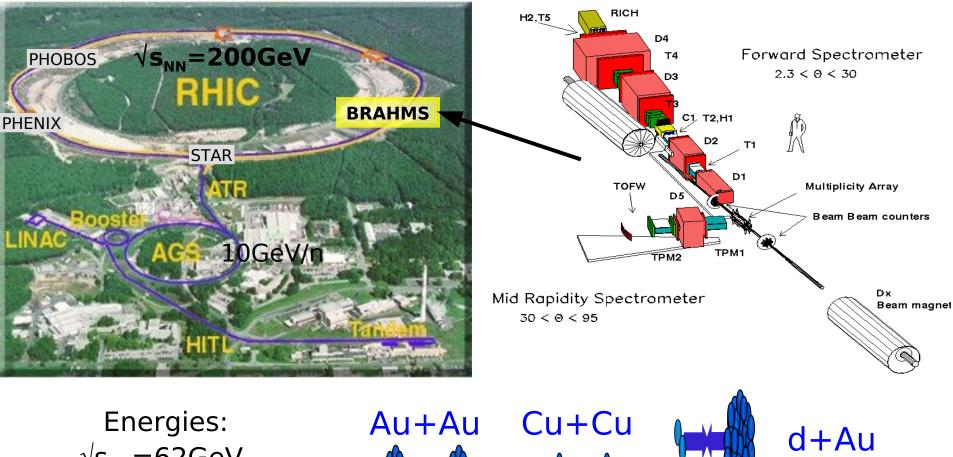
ISMD 2010 Antwerp, 20–25.09.2010

Outline

- 1. BRAHMS experimental setup
- 2. Introduction: some lessons from BRAHMSa) produced and "primary" matterb) hadron chemistry
- 3. Recent results and model comparisons on baryons stopping and proton to pion ratios

4. Summary

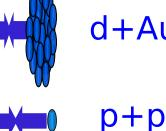
Relativistic Heavy Ion Collider w BNL



 $\sqrt{s_{NN}} = 62 \text{GeV},$ $\sqrt{s_{NN}} = 130 \text{GeV},$ $\sqrt{s_{NN}} = 200 \text{GeV}$

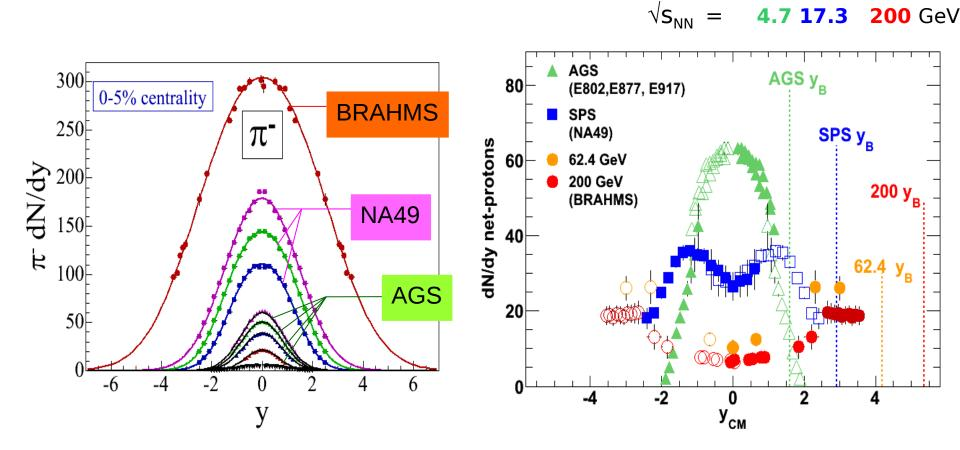




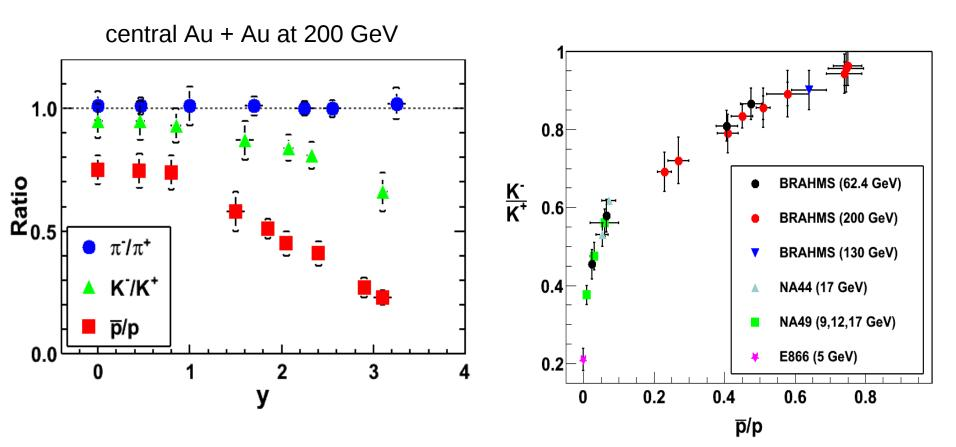


Particle production versus stopping

Produces matter peaks at y=0, this matter is charge symmetric. No significant change is shape from AGS to RHIC Primary matter: evolution from lower to higher energies. At mid rapidity evolution from baryon (AGS) to meson (RHIC) dominated medium



Particle ratios and hadron chemistry



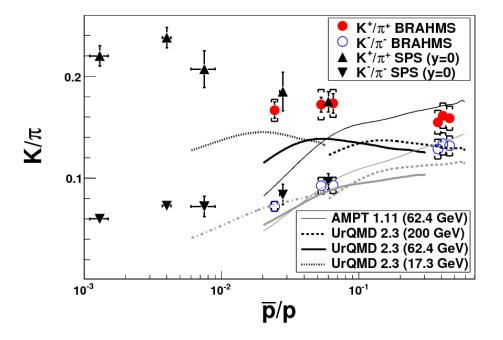
Proton and kaon ratios decreases towards forward rapidity

Pion ratios are consistent with unity

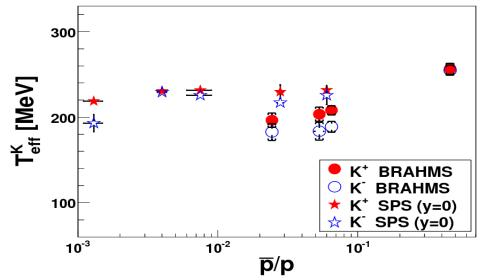
Correlation between the BRAHMS kaon and proton ratios over 3 units of rapidity.

Forward rapidity 62.4 GeV data overlap with mid-rapidity data from SPS

Particle ratios and hadron chemistry

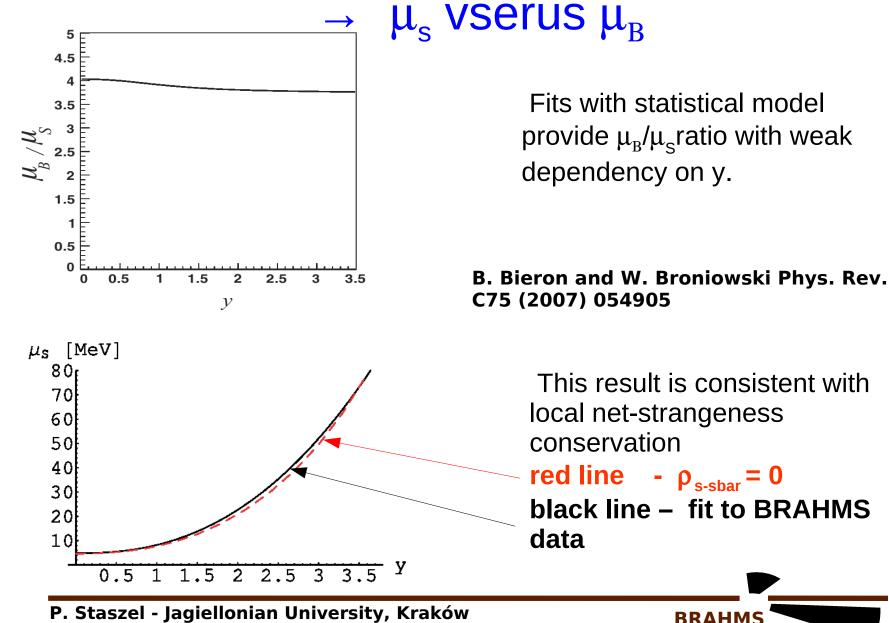


Forward rapidity K/ π ratios measured at 62 GeV overlap with the same ratios measured at SPS As you can see the models that we had tried can not described that effect. **PLB 867 (2010) 36**



However, the systems have different sizes. The softer kaon spectra suggest that the radial expansion is slower for the forward RHIC collisions

Statistical model fit to BRAHMS data



P. Staszel - Jagiellonian University, Kraków XL ISMD, Antwerp 2010

Baryon transport – short review

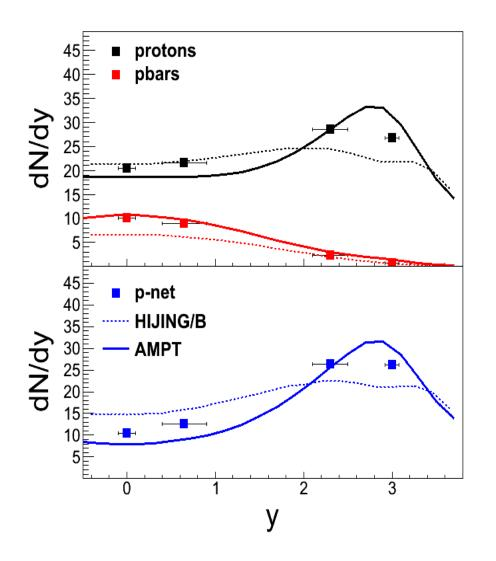
As I tried to explain the baryon stopping determines density and chemical composition of the produced media in high energy A+A collisions.

•Standard mechanism used for description of baryon transport is breaking of q - qq configuration. In this case the baryon number is associated with valence quarks.

•However this mechanism alone is not able to move net-baryon number over a large range of rapidity.

•ISR pp and HERA (non-zero baryon asymmetry of $\approx 8\%$ in γp reactions at more that 8 units of rapidity) demonstrated that additional mechanisms with a slower y dependence are needed to account for the data. Baryon junctions is one mechanism that can move baryon number over a large rapidity range

Stopping 62 GeV



Measurement from y = 0 to ~ 3 overlaps fragmentation region ($y_b = 4.2$) **PLB 677 (2009) 267**

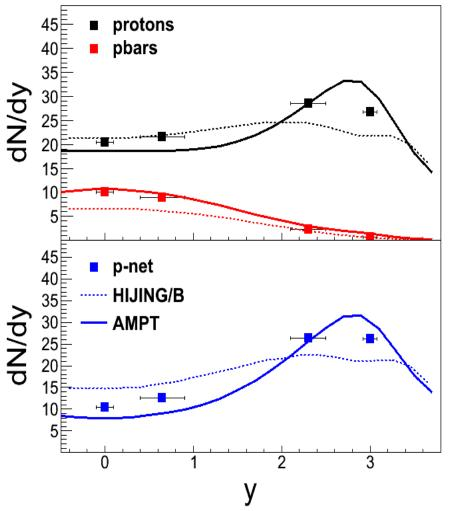
AMPT model incorporates q-qq breaking mechanism \rightarrow over all good description but it underestimates netprotons at mid-rapidity

HIJING/B incorporates baryon junctions to can account for the large stopping. Parameters tuned to data from SPS. **PLB 443 (1998) 45**

BRAHM

P. Staszel - Jagiellonian University, Kraków XL ISMD, Antwerp 2010

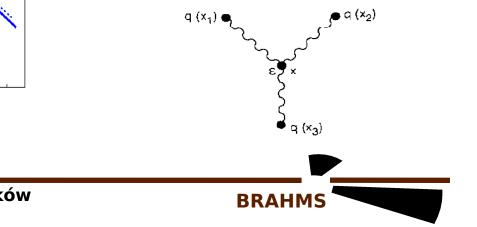
Stopping 62 GeV



Measurement from y = 0 to ~ 3 overlaps fragmentation region ($y_b = 4.2$) **PLB 677 (2009) 267**

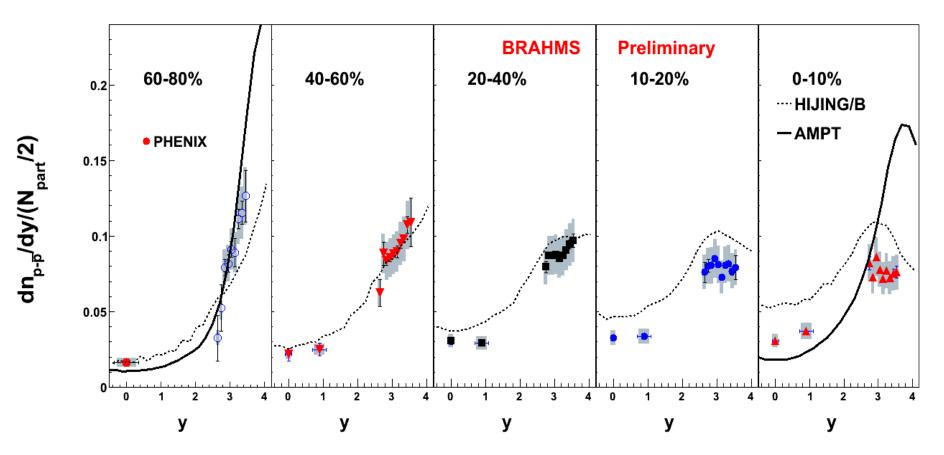
AMPT model incorporates q-qq breaking mechanism \rightarrow over all good description but it underestimates netprotons at mid-rapidity

HIJING/B incorporates baryon junctions to can account for the large stopping. Parameters tuned to data from SPS. **PLB 443 (1998) 45**



P. Staszel - Jagiellonian University, Kraków XL ISMD, Antwerp 2010

Stopping at 200 GeV



AMPT does quite a good job for peripheral Au+Au at 200 GeV, it however can not describe data for central reactions.

Hijing/B seems to reproduce the trend with centrality, however, it tends to overestimates net-proton data for more central reactions.

Proton to pion ratios vs y and p_{T}

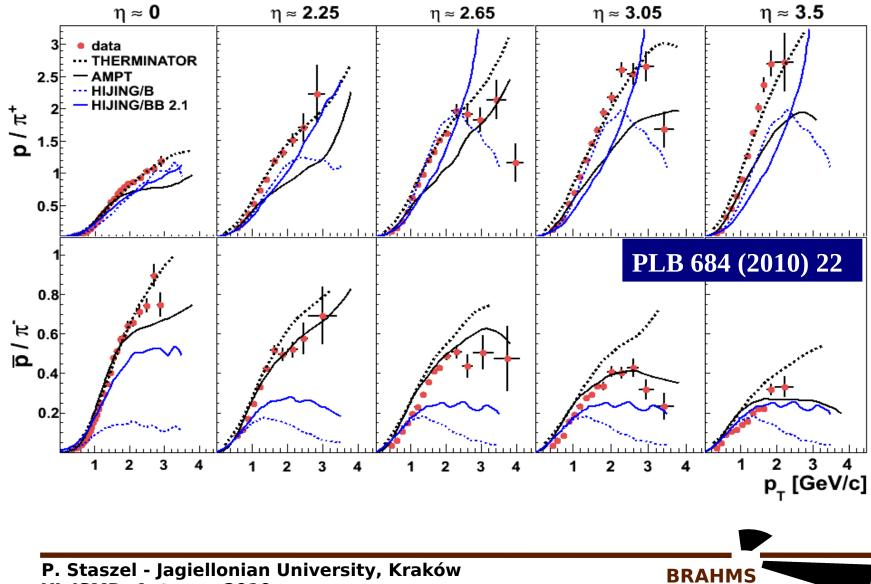
Mechanisms responsible for the baryon stopping determine also the energy dissipation in the collision \rightarrow pion production.

Mechanisms like baryon junction and baryon junction loops (JJbar loops included in HIJING/BBbar1.0 and 2.1) incorporate transverse baryon dynamics.

This is all reflected in p_T and rapidity dependence of p/π ratios



p/π ratios vs y and p_{T}



P. Staszel - Jagiellonian University, Kraków XL ISMD, Antwerp 2010

Summary

 Brahms provide measurement of baryon number transport in the p+p and Au+Au reactions at RHIC energies

 Net-p measured in p+p are consistent with quark – di-quark breaking mechanism

Au+Au data suggest additional mechanisms for baryon transport.
 (baryon junction, popcorn, di-quark breaking)

 To disentangle between different scenarios one has to study transverse dynamics of the baryon number transport

•There is no model on the market which could simultaneously describe all available data (net-protons and p/π ratios, hyperon spectra)

The BRAHMS Collaboration

I.Arsene⁷, I.G. Bearden⁶, D. Beavis¹, S. Bekele⁶, C. Besliu⁹, B. Budick⁵,
H. Bøggild⁶, C. Chasman¹, C. H. Christensen⁶, P. Christiansen⁶, R. Clarke⁹, R.Debbe¹,
J. J. Gaardhøje⁶, K. Hagel⁷, H. Ito¹⁰, A. Jipa⁹, J. I. Jordre⁹, F. Jundt², E.B. Johnson¹⁰,
C.E.Jørgensen⁶, R. Karabowicz³, N. Katryńska³, E. J. Kim⁴, T.M.Larsen¹¹, J. H. Lee¹,
Y. K. Lee⁴, S.Lindal¹¹, G. Løvhøjden², Z. Majka³, M. Murray¹⁰, J. Natowitz⁷, B.S.Nielsen⁶,
D. Ouerdane⁶, R.Planeta³, F. Rami², C. Ristea⁶, O. Ristea⁹, D. Röhrich⁸,
B. H. Samset¹¹, D. Sandberg⁶, S. J. Sanders¹⁰, R.A.Sheetz¹, P. Staszel³,
T.S. Tveter¹¹, F.Videbæk¹, R. Wada⁷, H. Yang⁶, Z. Yin⁸, and I. S. Zgura⁹

 ¹Brookhaven National Laboratory, USA, ²IReS and Université Louis Pasteur, Strasbourg, France ³Jagiellonian University, Cracow, Poland, ⁴Johns Hopkins University, Baltimore, USA, ⁵New York University, USA ⁶Niels Bohr Institute, University of Copenhagen, Denmark ⁷Texas A&M University, College Station. USA, ⁸University of Bergen, Norway ⁹University of Bucharest, Romania, ¹⁰University of Kansas, Lawrence,USA ¹¹ University of Oslo Norway

48 physicists from 11 institutions

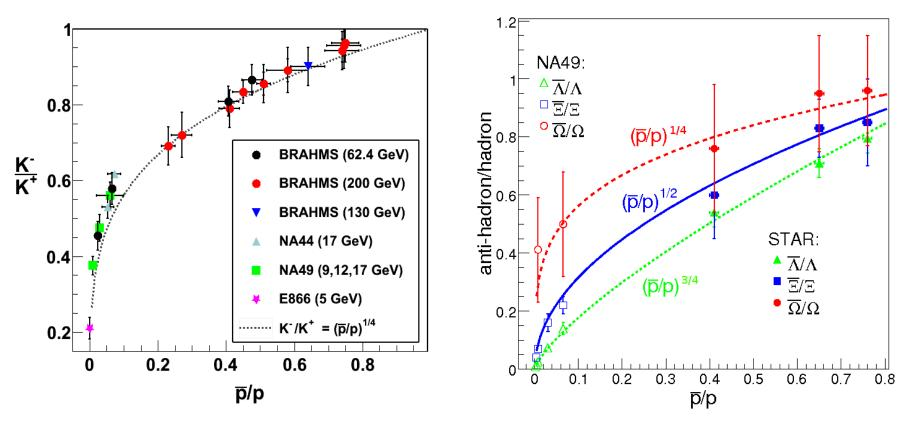
BRAHM

BACKUP SLIDES

P. Staszel - Jagiellonian University, Kraków XL ISMD, Antwerp 2010

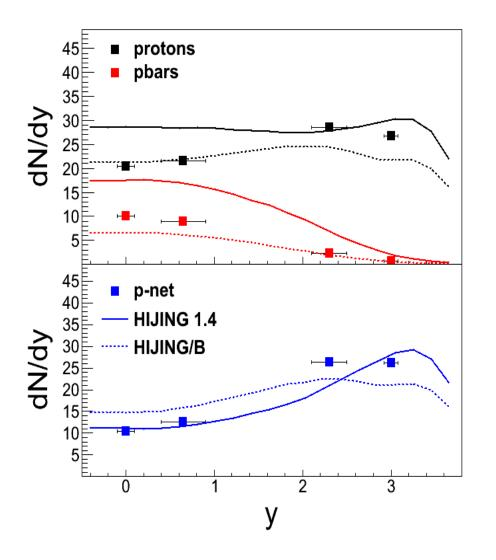
16

Predictive power of $\mu_{s} \approx 1/4 \ \mu_{B}$



We have have good description of kaon data $\mu_{\rm S} \approx \frac{1}{4} \mu_{\rm B} \rightarrow$ K⁻/K⁺ = (pbar/p)^{1/4} How $\mu_{s} \approx \frac{1}{4} \mu_{B}$ will work for hyperons? Hbar/H = (pbar/p)^{3/4} for Λ = (pbar/p)^{1/2} for Ξ = (pbar/p)^{1/4} for Ω

Stopping 62 GeV



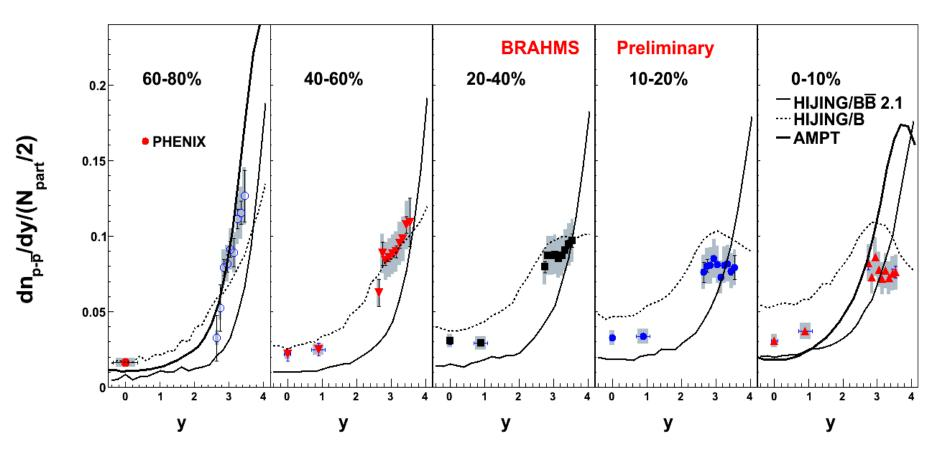
Incidentally pure HIJING (without the junction) can describe the netp at y~0 but underestimates the experimental $<\Delta$ y>.

It also significantly overestimates Production of protons and antiprotons

BRAHMS

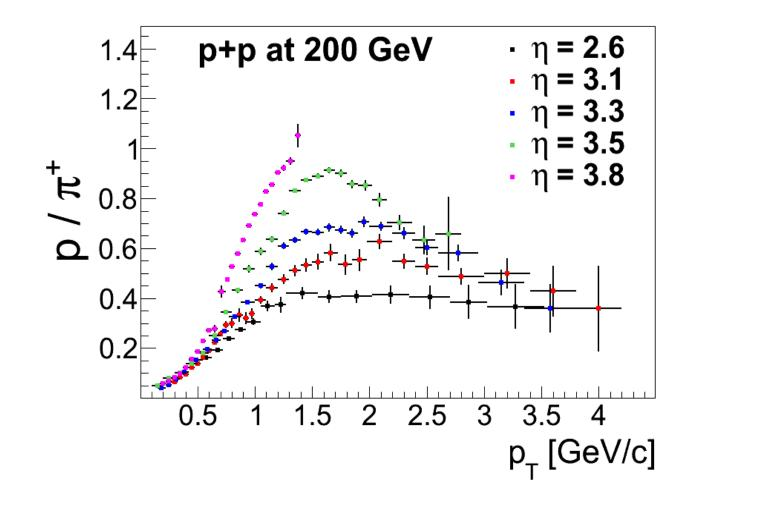
P. Staszel - Jagiellonian University, Kraków XL ISMD, Antwerp 2010

Stopping at 200 GeV



Hijing/BBbar 2.1: modified baryon junction phenomenology to account for better description of hyperon m_{τ} spectra. **PRC 70 (2004) 064906** This version fails to description of stopping

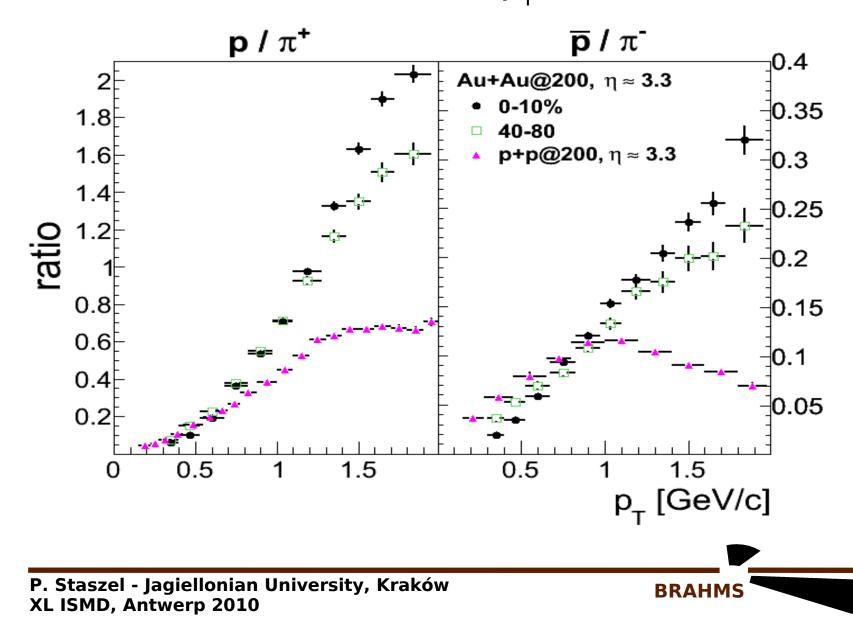
Results: p+p at 200 GeV versus rapidity



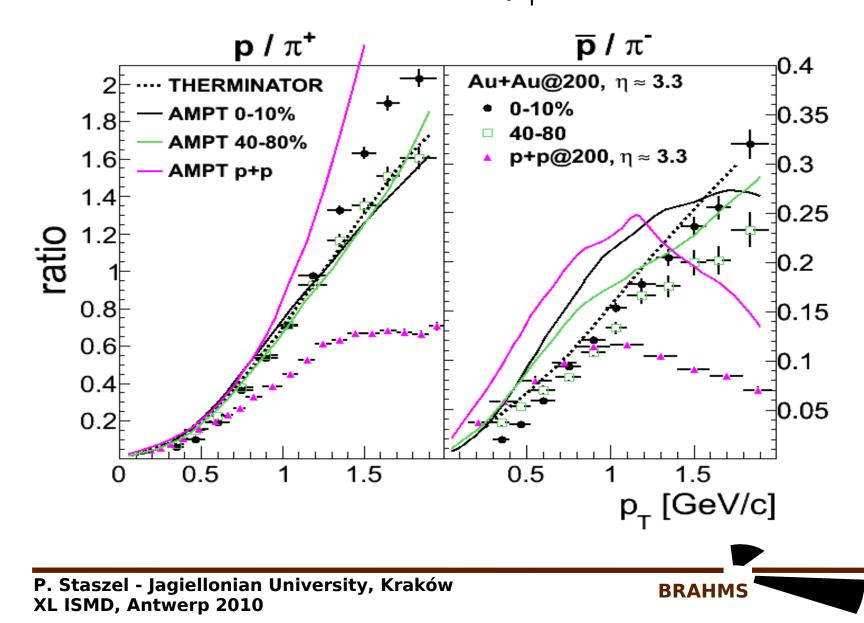
P. Staszel - Jagiellonian University, Kraków XL ISMD, Antwerp 2010

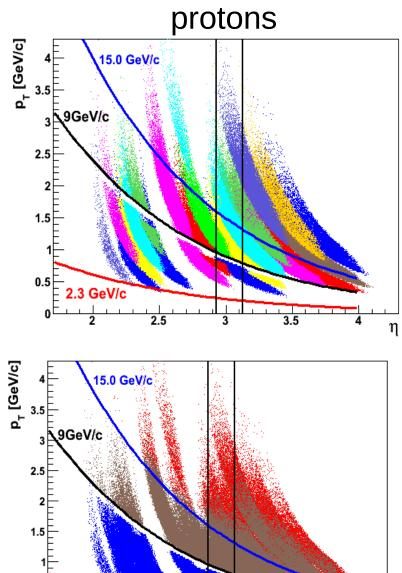
BRAHMS

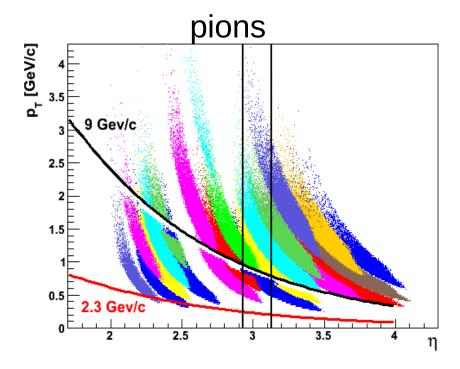
Results: Au+Au and p+p at 200 GeV at low p_{τ}

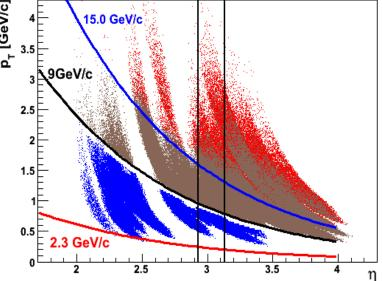


Results: Au+Au and p+p at 200 GeV at low p_{τ}









Same acceptance for pions and protons in the real time measurements. For given η -p_T bin p/ π ratio is calculated on setting by setting basis using same pid technique:

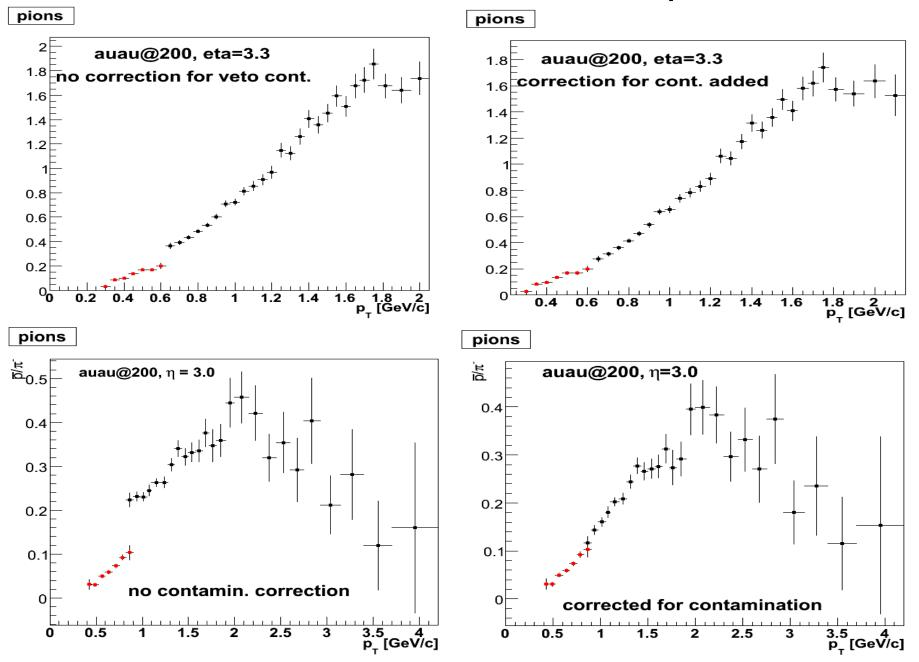
Tof2: 2.3->~8GeV/c, RICH: above 9 GeV/c, thus acceptance corrections, tracking efficiency trigger normalization canceled out in the ratio.

Remaining corrections:

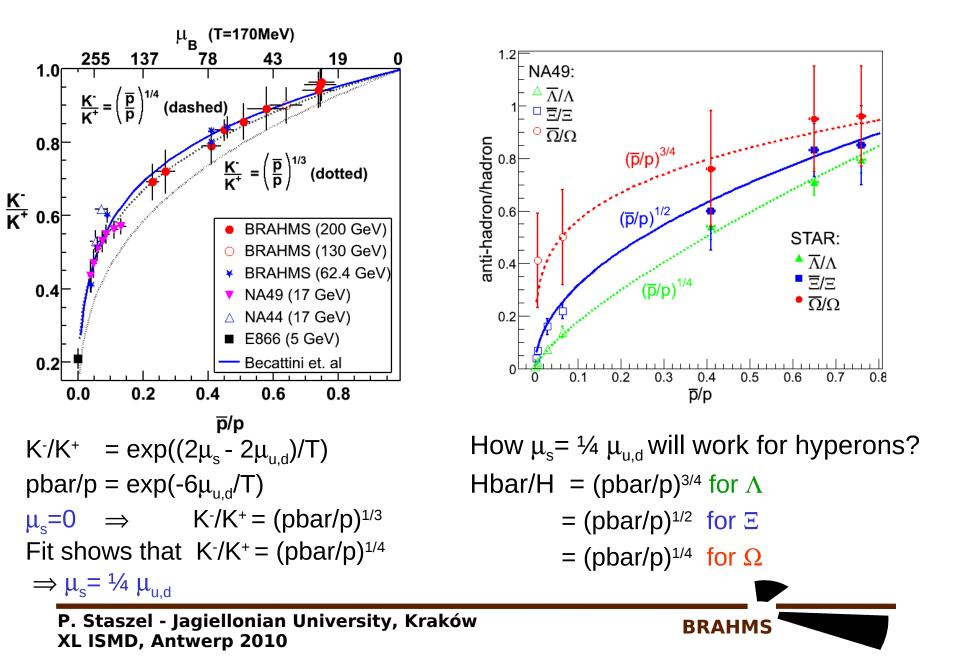
i) decay in flight, interaction in beam pipe and material budged (GEANT calculation)

ii) correction for PID efficiency and contamination (limited specie resolution)

Test of corrections for veto-protons



K⁻/K⁺ and antihyperon/hyperon



Broad Range Hadron Magnetic Spectrometers

